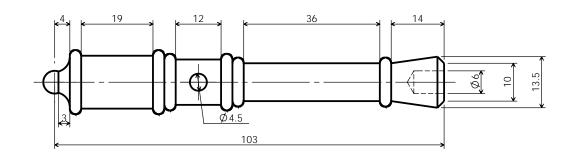
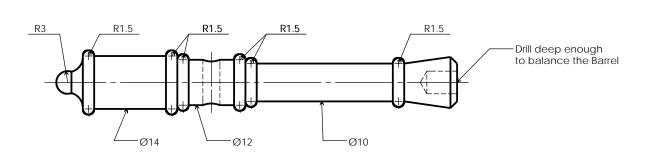
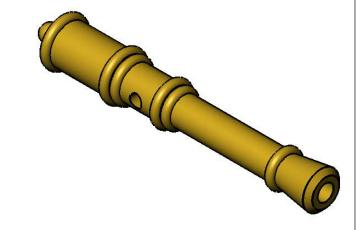


Name:
-------

Part	Complete
1	
2	
3	
4	
5	
6	
7	
8	
9	
10	
11	







### PracticalStudent.com

Part Number: 1

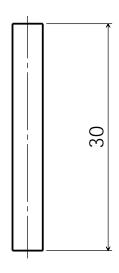
Part Name : Barrel

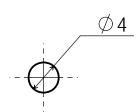
Material: Brass or Steel


A4

Required: 1 Drawing 1 of 1

Tools for Marking Out :		Tools for Manufacturi	ng :	
Skill I am going to concentrate	on :			
After completion				
Marking Accuracy	Poor	Medium	Good	
Marking Accuracy Hacksawing & Filing Quality	Poor	Medium	Good	
Marking Accuracy				







## PracticalStudent.com

Part Number: 2

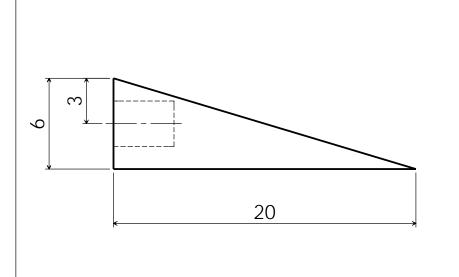
Part Name : Trunnion

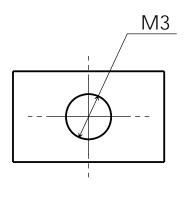
Material: Brass or Steel

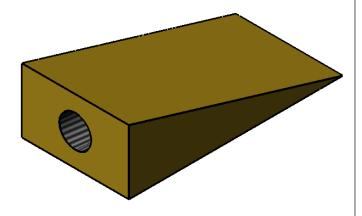
A4

Required: 1 Drawing 1 of 1

Tools for Marking Out :		Tools for Manufacturi	ng :	
Skill I am going to concentrate	on :			
After completion				
Marking Accuracy	Poor	Medium	Good	
Marking Accuracy Hacksawing & Filing Quality	Poor	Medium	Good	
Marking Accuracy				







	10

The Cannon J.C.

PracticalStudent.com

Part Number: 3

Part Name: Wedge

Material: Brass or Steel

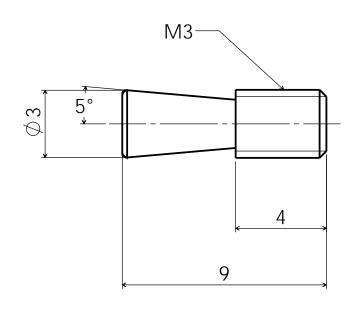
A4


2/8/07

Required: 1

Drawing 1 of 1

Tools for Marking Out :		Tools for Manufacturi	ng :	
Skill I am going to concentrate	on :			
After completion				
Marking Accuracy	Poor	Medium	Good	
Marking Accuracy Hacksawing & Filing Quality	Poor	Medium	Good	
Marking Accuracy				





# PracticalStudent.com

Part Number: 4

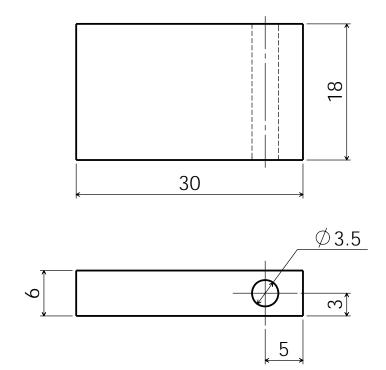
Part Name : Wedge Handle

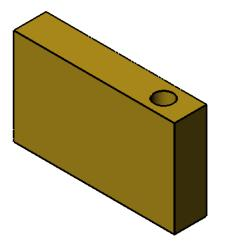
Material: Brass or Steel

A4

Required: 1 Drawing 1 of 1

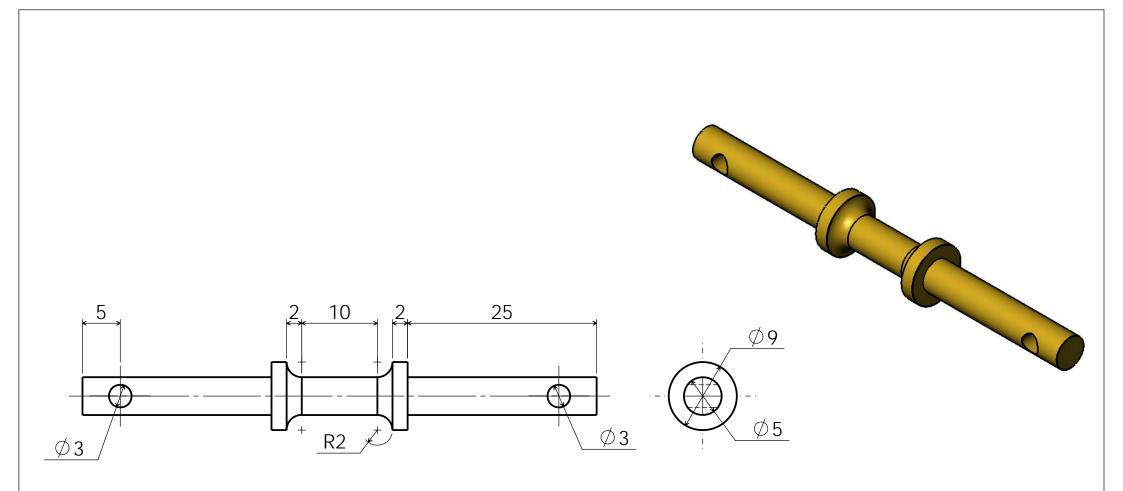
Tools for Marking Out :		Tools for Manufacturi	ng :	
Skill I am going to concentrate	on :			
After completion				
Marking Accuracy	Poor	Medium	Good	
Marking Accuracy Hacksawing & Filing Quality	Poor	Medium	Good	
Marking Accuracy				





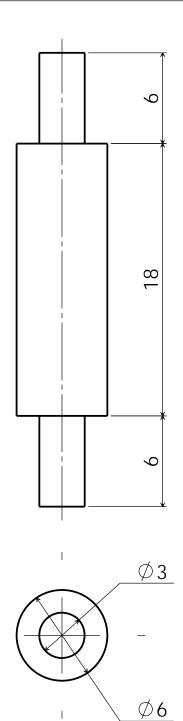
The Cannon		J.C	
PracticalStu	Jd	ent.com	1
Part Number : 5 Part Name : Platform			
Material : Brass or Stee	el.		A4
Required : 1		Drawing 1 of 1	2/8/07

Tools for Marking Out :		Tools for Manufacturi	ng :	
Skill I am going to concentrate	on :			
After completion				
Marking Accuracy	Poor	Medium	Good	
Marking Accuracy Hacksawing & Filing Quality	Poor	Medium	Good	
Marking Accuracy				



The Cannon		J.C	
PracticalStu	Jd	ent.com	)
Part Number : 6 Part Name : Axle			
Material : Brass or Stee	ėl –		A4
			2/8/07
Required : 1		Drawing 1 of 1	

Tools for Marking Out :		Tools for Manufacturi	ng :	
Skill I am going to concentrate	on:			
After completion				
Marking Accuracy	Poor	Medium	Good	
Marking Accuracy Hacksawing & Filing Quality	Poor	Medium	Good	
Marking Accuracy				





The Cannon	J.C.
PracticalStud	ent.com

Part Number: 7

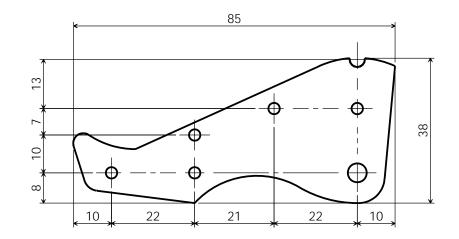
Part Name : Tie Rod

Material : Brass or Steel

A4


Required: 2 Drawing 1 of 1

Tools for Marking Out :		Tools for Manufacturing	ng:	
Skill I am going to concentrate	on:			
After completion				
Marking Accuracy	Poor	Medium	Good	
Marking Accuracy Hacksawing & Filing Quality	Poor	Medium	Good	
Marking Accuracy				



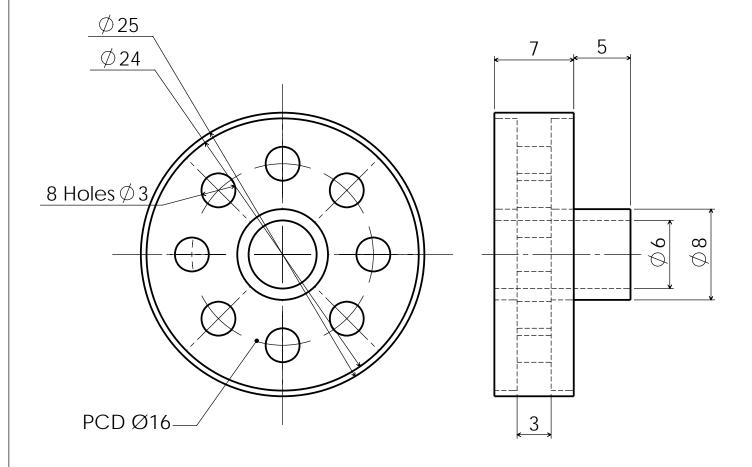



The outline can be your own design but it shold fit inside an 85mm X 38mm rectangle



The Cannon		J.C.	
PracticalStu	ud	ent.com	
Part Number : 8 Part Name : Side			
Material : Hard Wood			A4
Required: 2		Drawing 1 of 1	2, 3, 07

Tools for Marking Out :		Tools for Manufacturing	ng:	
Skill I am going to concentrate	on:			
After completion				
Marking Accuracy	Poor	Medium	Good	
Marking Accuracy Hacksawing & Filing Quality	Poor	Medium	Good	
Marking Accuracy				





The Cannon J.C.

PracticalStudent.com

Part Number: 9

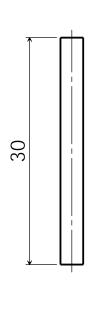
Part Name: Wheel

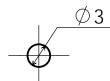
Material: Brass or Steel

A4

2/8/07

Tools for Marking Out :		Tools for Manufacturing	ng:	
Skill I am going to concentrate	on:			
After completion				
Marking Accuracy	Poor	Medium	Good	
Marking Accuracy Hacksawing & Filing Quality	Poor	Medium	Good	
Marking Accuracy				





## PracticalStudent.com

Part Number: 10

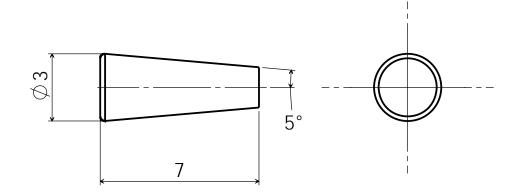
Part Name : Support

Material: Brass or Steel

A4

Required: 3 Drawing 1 of 1

Tools for Marking Out :		Tools for Manufacturing	ng:	
Skill I am going to concentrate	on:			
After completion				
Marking Accuracy	Poor	Medium	Good	
Marking Accuracy Hacksawing & Filing Quality	Poor	Medium	Good	
Marking Accuracy				





## PracticalStudent.com

Part Number: 11

Part Name : Axle Pin

Material: Brass or Steel

A4

Required: 2 Drawing 1 of 1

Tools for Marking Out :		Tools for Manufacturing	ng:	
Skill I am going to concentrate	on:			
After completion				
Marking Accuracy	Poor	Medium	Good	
Marking Accuracy Hacksawing & Filing Quality	Poor	Medium	Good	
Marking Accuracy				